Linear Discriminant Functions: Gradient Descent and Perceptron Convergence

- The Two-Category Linearly Separable Case (5.4)
- Minimizing the Perceptron Criterion Function (5.5)

Role of Linear Discriminant Functions

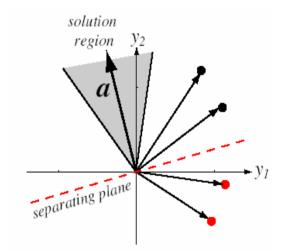
- A Discriminative Approach
 - as opposed to Generative approach of Parameter Estimation
- Leads to Perceptrons and Artificial Neural Networks
- Leads to Support Vector Machines

Two-category Linearly Separable Case

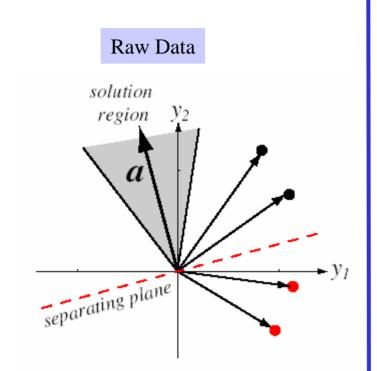
- Set of *n* samples y_1, y_2, \dots, y_n
- Some labelled ω_1 and some labelled ω_2
- Use samples to determine weight vector **a** such that

 $\mathbf{a}^{t} \mathbf{y}_{i} > 0$ implies class ω_{1} $\mathbf{a}^{t} \mathbf{y}_{i} < 0$ implies class ω_{2}

- If such a weight vector exists then the samples are said to be linearly separable
- w.l.o.g. solution vector passes through origin (by mapping from x-space to y-space)

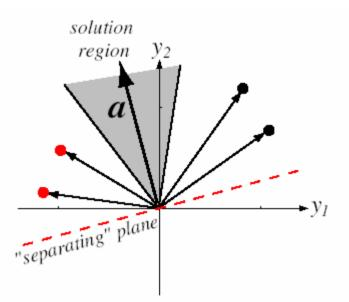


Normalization



Solution vector separates red from black points

Normalized Data: red points changed in sign



Solution vector places all vectors on same side of plane

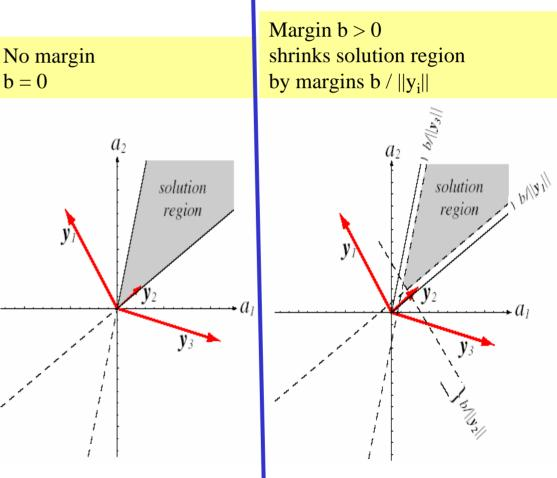
Solution region is intersection of *n* half-spaces

Margin

- Solution vector is not unique
- Additional requirements to constrain solution vector. Two possible approaches:
 - 1. Seek unit length weight vector that maximizes minimum distance from samples to separating hyperplane
 - 2. Minimum length weight vector satisfying $a^t y_i \ge b > 0$

where b is called the margin

It is insulated from old boundaries
 by b / //y_i//



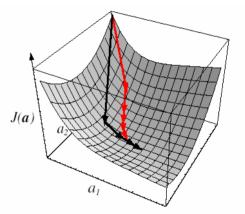
Gradient Descent Formulation

•To find solution to set of inequalities $\mathbf{a}^t y_i > 0$

•Define a criterion function $J(\mathbf{a})$ that is minimized if \mathbf{a} is a solution vector

•We will define such a function J later

Start with an arbitrarily chosen weight $\mathbf{a}(1)$ and Compute gradient vector $\Delta J(\mathbf{a}(1))$ Next value $\mathbf{a}(2)$ obtained by moving some distance from $\mathbf{a}(1)$ in the direction of the steepest descent, i.e., along the negative of the gradient. In general,



$$\mathbf{a}(k+1) = \mathbf{a}(k) - \eta(k) \nabla J(\mathbf{a}(k)),$$

Learning rate that Sets the step size

Basic Gradient Descent Procedure

$$\mathbf{a}(k+1) = \mathbf{a}(k) - \eta(k) \nabla J(\mathbf{a}(k)),$$

Algorithm 1. (Basic Gradient Descent)

1 <u>begin initialize</u> a, threshold θ , $\eta(\cdot)$, $k \leftarrow 0$ 2 <u>do</u> $k \leftarrow k + 1$ 3 $\mathbf{a} \leftarrow \mathbf{a} - \eta(k) \nabla J(\mathbf{a})$ 4 <u>until</u> $|\eta(k) \nabla J(\mathbf{a})| < \theta$ 5 <u>return</u> a 6 <u>end</u>

Learning Rate

Criterion for step size of Basic Gradient Descent

Creiterion Function approximated by by second-order expansion around a(k):

$$J(\mathbf{a}) \simeq J(\mathbf{a}(k)) + \nabla J^t(\mathbf{a} - \mathbf{a}(k)) + \frac{1}{2}(\mathbf{a} - \mathbf{a}(k))^t \mathbf{H}(\mathbf{a} - \mathbf{a}(k)),$$

substituting $\mathbf{a}(k+1) = \mathbf{a}(k) - \eta(k) \nabla J(\mathbf{a}(k)),$

$$J(\mathbf{a}(k+1)) \simeq J(\mathbf{a}(k)) - \eta(k) \|\nabla J\|^2 + \frac{1}{2}\eta^2(k)\nabla J^t \mathbf{H} \nabla J$$

 $\partial^2 J / \partial a_i a_j$

Hessian matrix of

derivative

Second order partial

Can be minimized by the choice:

$$\eta(k) = \frac{\|\nabla J\|^2}{\nabla J^t \mathbf{H} \nabla J},$$

Criterion for step size of Basic Gradient Descent

$$J(\mathbf{a}) \simeq J(\mathbf{a}(k)) + \nabla J^t(\mathbf{a} - \mathbf{a}(k)) + \frac{1}{2}(\mathbf{a} - \mathbf{a}(k))^t \mathbf{H}(\mathbf{a} - \mathbf{a}(k)),$$

$$J(\mathbf{a}(k+1)) \simeq J(\mathbf{a}(k)) - \eta(k) \|\nabla J\|^2 + \frac{1}{2}\eta^2(k)\nabla J^t \mathbf{H} \nabla J.$$

CSE

Can be minimized by the choice:

$$\eta(k) = \frac{\|\nabla J\|^2}{\nabla J^t \mathbf{H} \nabla J},$$

Hessian matrix of

derivative

Second order partial

 $\partial^2 J / \partial a_i a_j$

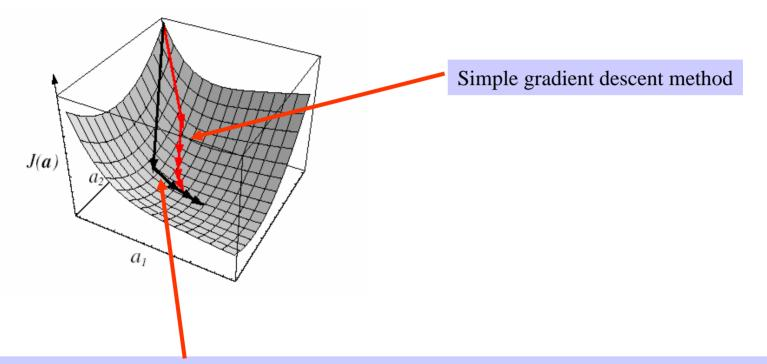
Alternative approach is Newton's algorithm

 $\mathbf{a}(k+1) = \mathbf{a}(k) - \mathbf{H}^{-1} \nabla J,$

1	<u>begin</u> initialize a, threshold θ
2	do
3	$\mathbf{a} \leftarrow \mathbf{a} - \mathbf{H}^{-1} \nabla J(\mathbf{a})$
4	<u>until</u> $ \mathbf{H}^{-1} \nabla J(\mathbf{a}) < \theta$
5	
6	end

Algorithm 2. (Newton Descent)

Comparison of simple gradient descent and Newton's algorithms



Newton's second order method

Has greater improvement per step even when using optimal learning rates for both methods. However added computational burden of inverting the Hessian matrix.

Perceptron Criterion Function

Obvious criterion function is no of samples misclassified. A poor choice since it is piecewise linear Alternative is the Perceptron criterion function

$$J_p(\mathbf{a}) = \sum_{\mathbf{y} \in \mathcal{Y}} (-\mathbf{a}^t \mathbf{y}),$$
 Set of samples misclassified

If no samples are misclassified then criterion function evaluates to zero. Gradient function evaluates to:

$$\nabla J_p = \sum_{\mathbf{y}\in\mathcal{Y}} (-\mathbf{y}),$$

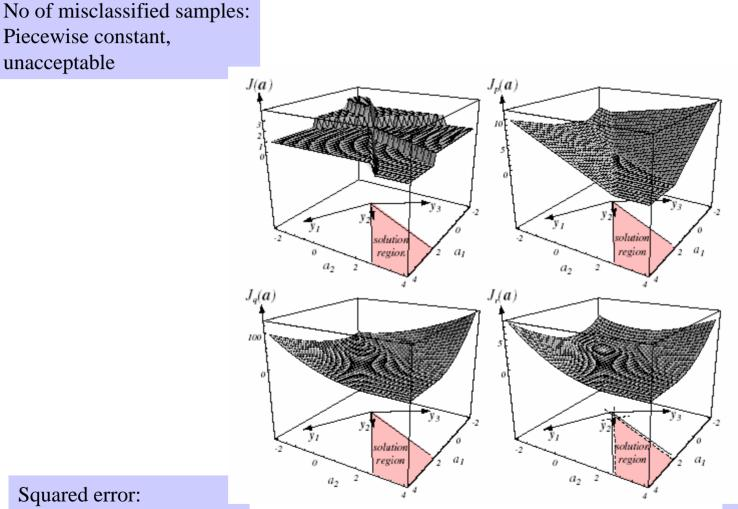
Update Rule becomes

$$\mathbf{a}(k+1) = \mathbf{a}(k) + \eta(k) \sum_{\mathbf{y} \in \mathcal{Y}_k} \mathbf{y},$$

Algorithm 3. (Batch Perceptron)

 $\begin{array}{rl} 1 & \underline{\text{begin initialize}} & \mathbf{a}, \eta(\cdot), \operatorname{criterion} \theta, k \leftarrow 0\\ 2 & \underline{do} & k \leftarrow k+1\\ 3 & \mathbf{a} \leftarrow \mathbf{a} + \eta(k) \sum_{\mathbf{y} \in \mathcal{Y}_k} \mathbf{y}\\ 4 & \underline{until} & |\eta(k) \sum_{\mathbf{y} \in \mathcal{Y}_k} \mathbf{y}| < \theta\\ 5 & \underline{return} & \mathbf{a}\\ 6 & \underline{end} \end{array}$

Comparison of Four Criterion functions



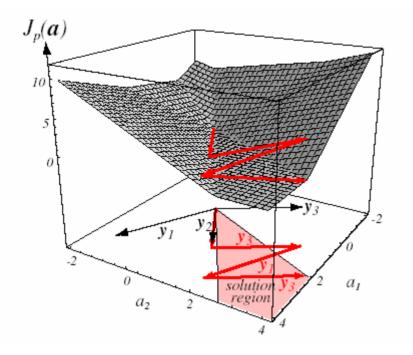
Perceptron criterion: Piecewise linear, acceptable for gradient descent

Squared error: Useful when patterns are not linearly separable

CSE 555: Srihari

Squared Error with margin

Perceptron Criterion as function of weights



Criterion function plotted as a function of weights a_1 and a_2

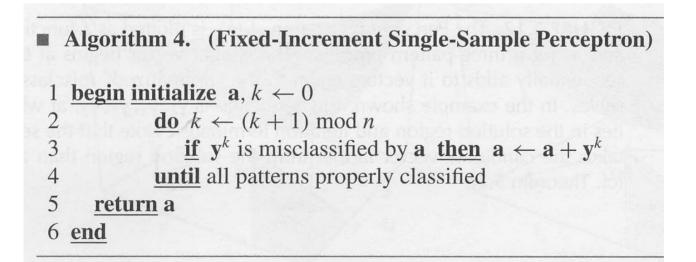
Starts at origin,

Sequence is y_2, y_3, y_1, y_3

Second update by y_3 takes solution further than first update by y_3

Convergence of Single-Sample Correction (simpler than batch)

 $\mathbf{y}_1^{\dagger}, \mathbf{y}_2, \mathbf{y}_3^{\dagger}, \mathbf{y}_1^{\dagger}, \mathbf{y}_2^{\dagger}, \mathbf{y}_3, \mathbf{y}_1, \mathbf{y}_2^{\dagger}, \ldots$



Perceptron Convergence Theorem

Theorem (Perceptron Convergence)

If training samples are linearly separable, then the sequence of weight vectors given by Fixed Increment Error Correction Algorithm (Algorithm 4) will terminate at a solution vector

Let $\hat{\mathbf{a}}$ be any solution vector, so that $\hat{\mathbf{a}}^t \mathbf{y}_i$ is strictly positive for all *i*, and let α be a positive scale factor. From Eq. 20 we have

$$\mathbf{a}(k+1) - \alpha \hat{\mathbf{a}} = (\mathbf{a}(k) - \alpha \hat{\mathbf{a}}) + \mathbf{y}^k$$

and hence

 $\|\mathbf{a}(k+1) - \alpha \hat{\mathbf{a}}\|^2 = \|\mathbf{a}(k) - \alpha \hat{\mathbf{a}}\|^2 + 2(\mathbf{a}(k) - \alpha \hat{\mathbf{a}})^t \mathbf{y}^k + \|\mathbf{y}^k\|^2.$

Proof for Single-Sample Correction

Because \mathbf{y}^k was misclassified, $\mathbf{a}^t(k)\mathbf{y}^k \leq 0$ and thus

$$\|\mathbf{a}(k+1) - \alpha \hat{\mathbf{a}}\|^2 \le \|\mathbf{a}(k) - \alpha \hat{\mathbf{a}}\|^2 - 2\alpha \hat{\mathbf{a}}^t \mathbf{y}^k + \|\mathbf{y}^k\|^2.$$

Because $\hat{\mathbf{a}}^t \mathbf{y}^k$ is strictly positive, the second term will dominate the third if α is sufficiently large. In particular, if we let β be the maximum length of a pattern vector,

$$\boldsymbol{\beta}^2 = \max_i \|\mathbf{y}_i\|^2, \tag{21}$$

and let γ be the smallest inner product of the solution vector with any pattern vector, that is,

$$\gamma = \min_{i} \left[\hat{\mathbf{a}}^{t} \mathbf{y}_{i} \right] > 0, \tag{22}$$

Proof for Single-Sample Correction

then we have the inequality

$$\|\mathbf{a}(k+1) - \alpha \hat{\mathbf{a}}\|^2 \le \|\mathbf{a}(k) - \alpha \hat{\mathbf{a}}\|^2 - 2\alpha\gamma + \beta^2.$$

If we choose

$$\alpha = \frac{\beta^2}{\gamma},$$

we obtain

$$\|\mathbf{a}(k+1) - \alpha \hat{\mathbf{a}}\|^2 \le \|\mathbf{a}(k) - \alpha \hat{\mathbf{a}}\|^2 - \beta^2.$$

Thus, the squared distance from $\mathbf{a}(k)$ to $\alpha \hat{\mathbf{a}}$ is reduced by at least β^2 at each correction, and after k corrections we obtain

$$\|\mathbf{a}(k+1) - \alpha \hat{\mathbf{a}}\|^2 \le \|\mathbf{a}(1) - \alpha \hat{\mathbf{a}}\|^2 - k\beta^2.$$

Because this squared distance cannot become negative, it follows that the sequence of corrections must terminate after no more than k_0 corrections, where

$$k_0 = \frac{\|\mathbf{a}(1) - \alpha \hat{\mathbf{a}}\|^2}{\beta^2}.$$

(24

Bound on the number of corrections

$$k_0 = \frac{\alpha^2 \|\hat{\mathbf{a}}\|^2}{\beta^2} = \frac{\beta^2 \|\hat{\mathbf{a}}\|^2}{\gamma^2} = \frac{\max_i \|\mathbf{y}_i\|^2 \|\hat{\mathbf{a}}\|^2}{\min_i [\mathbf{y}_i^t \hat{\mathbf{a}}]^2}.$$

Some Direct Generalizations

Correction whenever $a^{t}(k) y^{k}$ fails to exceed a margin

Algorithm 5. (Variable-Increment Perceptron with Margin)

```
1 <u>begin initialize</u> a, threshold \theta, margin b, \eta(\cdot), k \leftarrow 0

2 <u>do</u> k \leftarrow (k+1) \mod n

3 <u>if</u> \mathbf{a}^t \mathbf{y}^k \le b <u>then</u> \mathbf{a} \leftarrow \mathbf{a} + \eta(k) \mathbf{y}^k

4 <u>until</u> \mathbf{a}^t \mathbf{y}^k > b for all k

5 <u>return</u> \mathbf{a}

6 <u>end</u>
```

It can be shown that if the samples are linearly separable and if

 $\eta(k) \ge 0,\tag{28}$

$$\lim_{m \to \infty} \sum_{k=1}^{m} \eta(k) = \infty$$
⁽²⁹⁾

and

$$\lim_{n \to \infty} \frac{\sum_{k=1}^{m} \eta^2(k)}{\left(\sum_{k=1}^{m} \eta(k)\right)^2} = 0,$$
(30)

then $\mathbf{a}(k)$ converges to a solution vector \mathbf{a} satisfying $\mathbf{a}^{t}\mathbf{y}_{i} > b$ for all i (Problem 19).

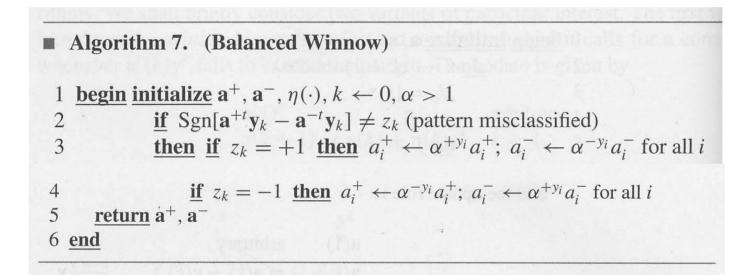
Some Direct Generalizations: original gradient descent algorithm for J_p

 $\mathbf{a}(1) \quad \text{arbitrary} \\ \mathbf{a}(k+1) = \mathbf{a}(k) + \eta(k) \sum_{\mathbf{y} \in \mathcal{Y}_k} \mathbf{y},$

Algorithm 6. (Batch Variable Increment Perceptron) 1 begin initialize a, $\eta(\cdot), k \leftarrow 0$ **do** $k \leftarrow (k+1) \mod n$ 2 3 $\mathcal{Y}_k = \{\}$ 4 j = 05 do $j \leftarrow j+1$ 6 **if** \mathbf{y}_i is misclassified **then** Append \mathbf{y}_i to \mathcal{Y}_k 7 **until** j = n8 $\mathbf{a} \leftarrow \mathbf{a} + \eta(k) \sum_{\mathbf{y} \in \mathcal{V}_k} \mathbf{y}$ $\underline{\mathbf{until}} \ \mathcal{Y}_k = \{\}$ 9 10 return a 11 end

Some Direct Generalizations: Winnow Algorithm

Weights a+ and a- associated with each of the categories to be learnt



Advantages:

convergence is faster than in a Perceptron because of proper setting of learning rate

Each constituent value does not overshoot its final value

Benefit is pronounced when there are a large number of irrelevant or redundant features